



SURFACE MOUNT LOW LEAKAGE DIODE

Features

- Surface Mount Package Ideally Suited for Automated Insertion
- Very Low Leakage Current
- Lead, Halogen and Antimony Free, RoHS Compliant "Green" Device (Notes 3 and 4)

Mechanical Data

- Case: SOD-123
- Case Material: Molded Plastic. UL Flammability Classification Rating 94V-0
- Moisture Sensitivity: Level 1 per J-STD-020D
- Terminals: Solderable per MIL-STD-202, Method 208
- Lead Free Plating (Matte Tin Finish annealed over Alloy 42 leadframe)
- Polarity: Cathode Band
- Marking Information: See Page 2
- Ordering Information: See Page 2
- Weight: 0.01 grams (approximate)





Maximum Ratings @T_A = 25°C unless otherwise specified

Characteristic		Symbol	Value	Unit
Peak Repetitive Reverse Voltage Working Peak Reverse Voltage DC Blocking Voltage		V _{RRM} V _{RWM} V _R	130	V
RMS Reverse Voltage		V _{R(RMS)}	90	V
Forward Continuous Current		I _{FM}	215	mA
Repetitive Peak Forward Current		I _{FRM}	500	mA
Non-Repetitive Peak Forward Surge Current	@ t = 1.0μs @ t = 1.0ms @ t = 1.0s	I _{FSM}	4.0 1.0 0.5	A

Thermal Characteristics

Characteristic	Symbol	Value	Unit
Power Dissipation (Note 2)	P _D	250	mW
Thermal Resistance Junction to Ambient Air (Note 2)	$R_{ heta JA}$	500	°C/W
Operating and Storage Temperature Range	T _J , T _{STG}	-65 to +150	°C

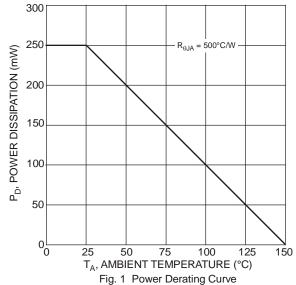
Electrical Characteristics @T_A = 25°C unless otherwise specified

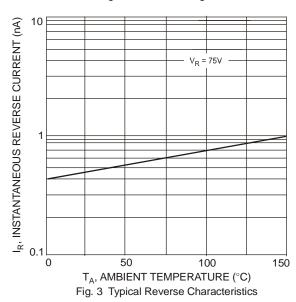
Characteristic	Symbol	Min	Тур	Max	Unit	Test Condition
Reverse Breakdown Voltage (Note 1)	V _{(BR)R}	130 130	_	_	V	$I_R = 100 \mu A$ $I_R = 100 \mu A, T_J = 125 ^{\circ} C$
Forward Voltage	V _F	_	_	0.90 1.0 1.1 1.25 1.0	V	I _F = 1.0mA, T _J = 25°C I _F = 10mA, T _J = 25°C I _F = 50mA, T _J = 25°C I _F = 150mA, T _J = 25°C I _F = 10mA, T _J = 125°C
Leakage Current (Note 1)	I _R	_	_	5.0 80	nA nA	$V_R = 75V, T_J = 25$ °C $V_R = 75V, T_J = 125$ °C
Total Capacitance	C _T		2.4	5	pF	$V_R = 0, f = 1.0MHz$
Reverse Recovery Time	t _{rr}		_	3.0	μЅ	$I_F = I_R = 10 \text{mA},$ $I_{rr} = 0.1 \times I_R, R_L = 100 \Omega$

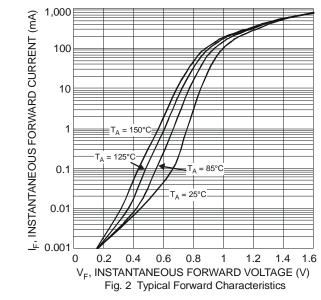
Notes:

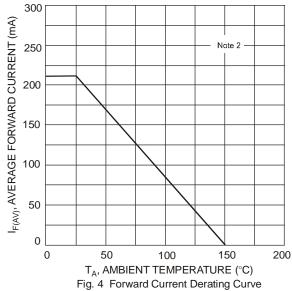
- 1. Short duration pulse test used to minimize self-heating effect.
- Part mounted on FR-4 board with recommended pad layout, which can be found on page 3 or our website at http://www.diodes.com/datasheets/ap02001.pdf
- 3. No purposefully added lead. Halogen and Antimony Free.
- Product manufactured with Data Code V9 (week 33, 2008) and newer are built with Green Molding Compound. Product manufactured prior to Date Code V9 are built with Non-Green Molding Compound and may contain Halogens or Sb₂O₃ Fire Retardants.












Ordering Information (Note 5)

Part Number	Case	Packaging
BAV116W-7-F	SOD-123	3000/Tape & Reel

Notes: 5. For packaging details, go to our website at http://www.diodes.com/datasheets/ap02007.pdf.

Marking Information



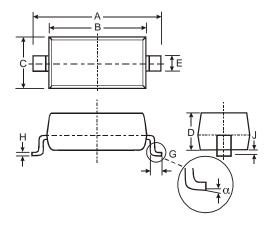
50 = Product Type Marking Code YM = Date Code Marking Y = Year (ex: T = 2006) M = Month (ex: 9 = September)

Date Code Key

Year	2000	2001	2002	2003	2004	2005	2006	200	07 200	2009	2010	2011	2012
Code	L	М	N	Р	R	S	Т	U	V	W	X	Y	Z
Month	Jan	Feb	Mar	Apı	Ma	y J	un	Jul	Aug	Sep	Oct	Nov	Dec
Code	1	2	3	4	5		6	7	8	9	0	N	D

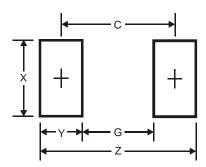


Package Outline Dimensions



	SOD-123					
Dim	Min	Max	Тур			
Α	3.55	3.85	3.65			
В	2.55	2.85	2.65			
С	1.40	1.70	1.55			
D	1.00	1.35	1.05			
Е	-		0.55			
G	0.25	0.40	0.30			
Н	0.10	0.15	0.11			
J		0.10	0.05			
α	0	8°				
All [All Dimensions in mm					

Suggested Pad Layout



Dimensions	Value (in mm)
Z	4.9
G	2.5
Х	0.7
Y	1.2
С	3.7

IMPORTANT NOTICE

Diodes Incorporated and its subsidiaries reserve the right to make modifications, enhancements, improvements, corrections or other changes without further notice to any product herein. Diodes Incorporated does not assume any liability arising out of the application or use of any product described herein; neither does it convey any license under its patent rights, nor the rights of others. The user of products in such applications shall assume all risks of such use and will agree to hold Diodes Incorporated and all the companies whose products are represented on our website, harmless against all damages.

LIFE SUPPORT

Diodes Incorporated products are not authorized for use as critical components in life support devices or systems without the expressed written approval of the President of Diodes Incorporated.